Sespite'tmnej Let's protect eel habitat

ESkaşoni

Protecting eel habitat in **Eskasoni**, Unama'ki



Sespite'tmnej Let's protect eel habitat

Clean water is essential to survival of **kataq** eels. It is habitat for many different plants and animals like **plamu** salmon, **kaqpesaw** smelt, **atoqwa'su** trout, **mntmu** oysters and **kaspe'laq** gaspereau.

Eskasoni

Fish habitat is protected by law.

We all have a part to play in fish habitat **conservation and protection**.

It is important we use **our land** properly.

Our actions affect the **Bras d'Or Lakes**, rivers, ponds and lakes.

We are all connected.

This booklet shows what you can do to **protect** these special places.

Sespite'tmnej

is a Mi'kmaq word that means let's be concerned.

Community members must get written permission from Chief and Council before clearing or using any unencumbered Band land. (Band Council resolution passed September 16, 2009)



Leave a naturally-occurring 20 m (66 ft) buffer zone of trees, shrubs, grass and groundcover to hold soil in place to minimize erosion and reduce the effect of surface water run-off. It protects water from accidental leaks from furnace oil, sewage, gas and oil. Buffers are important for wildlife and provide shade and food to fish.



If your land is on a hill or slope there is a greater chance for erosion. Create a buffer wider than 20 m.

To **minimize erosion** leave trees and fallen natural debris along the shoreline. Plant trees, shrubs or other groundcover rather than installing rock or concrete walls to absorb the energy of the water.

Leave boulders, gravel and natural debris in streams to **provide shelter** for fish. Remove only nonnatural items like tires, bicycles and other garbage.

Use curved pathways to the shore so there is no direct run-off into the water. **Share paths** with your neighbour instead of creating many along the same shoreline. Protect medicinal and **sacred plants** and trees.


Use silt fences to redirect run-off and debris during construction.

Plant native grass, shrubs and trees as soon as possible.

Build homes or cabins at least 1.25 m /4.1 ft above the **high water mark** to protect from sea level rise and storm surges.

Use lined fire pits instead of open fires. See a **recommended fire pit design** at uinr.ca/library/ publications-reports/

Refrain from setting grass fires. Grass fires **contribute to erosion** by destroying ground cover.



Build bridges rather than using culverts. Leave the riverbank untouched. Keep heavy machinery and all motorized vehicles away from streams and river banks.



Follow Nova Scotia provincial regulations for installing **septic systems** if building cabins or homes. Sites should be assessed by a Health Canada Environmental Health Officer. The system should be at least 30.5 m (100 ft) from any water source. For more information refer to gov.ns.ca/nse/water/docs/ onsitesewageconstruction.pdf

Report oil spills and environmental emergencies immediately by calling I 800 565 1633 and Eskasoni Public Works 379 2800.

When approaching land, lift outboard motors and land boats in areas with less eel grass. Eel grass is important to many fish species, including eels.



Fill fuel tanks and mix oil for boats on land and away from the water.



Take fluorescent tubes, batteries and aerosol cans to Green Island **Recycling**, 345 Gulf Crescent, Sydport Industrial Park for FREE disposal. Drop off fluorescent bulbs at Home Depot.



Use **garbage and recycling** bins. Follow Eskasoni's garbage and recycling guidelines.



Take paint cans (with paint), batteries, spray paint cans to Pegg's Recycling, 434 Keltic Drive for FREE **disposal**.

If your vehicle is stopped for more than two minutes, turn off your engine. Exhaust contributes to acid rain and climate change.

Invest in backyard compost bins.

Take advantage of annual curb-side **spring clean up**.Remember to pile items in areas away from water.



Tow old or abandoned vehicles to a salvage yard. For FREE pick up, call Don's Auto I 888 588 0888.

Leaks from furnace **oil tanks** contaminate soil and water supplies. Maintain your tank by looking for damage, rust or signs that it has moved. Remove leaves and other debris and protect the oil supply line from the weight of snow and ice. If moved, level the tank immediately.

Left-over **furnace oil** can be dumped back into your tank.

Install heating **oil tanks** according to CSA B139 Installation Code for Oil-Burning Equipment (latest edition). For more information on maintaining, choosing, or installing your tank, contact the Eskasoni Housing Department at 379 2800.



Use environmentally friendly, phosphate-free and bio-degradable cleaning products including laundry detergents, soaps, shampoos and conditioners. Phosphates contain phosphorous. Too much phosphorous can cause **algae blooms** blocking sunlight for aquatic plants. When blooms die, they use up oxygen in the water and cause fish kills.



Take medications back to the pharmacy for FREE disposal instead of putting them in garbage or flushing down the toilet. When we eat fish we can be exposed to the drugs in their tissues. Medicines can also affect fish reproduction.



If possible **donate** electronics– computers, cables, TV,VCR's, radios– to a local charity, or take them to Pegg's Recycling, 434 Keltic Drive, Sydney for FREE disposal. Go to acestewardship.ca for the full list of accepted electronics.

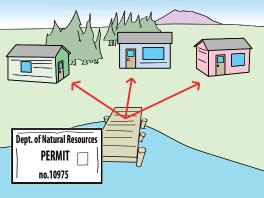
Plant native grasses, shrubs and trees. Use alternative and eco-friendly methods for maintaining lawns instead of fertilizer and pesticides. Fertilizers contain nutrients which can cause algal blooms in our waters.

Tires and left-over furnace and motor oil can be taken to a local garage for FREE **disposal**.

Refrain from **burning** garbage, tires and pressure-treated lumber. Harmful chemicals eventually reach water through rainfall.

Use a high-pressure wash to clean boats or gear to remove **invasive hitchhikers** like tunicates and seaweeds before using them in the Bras d'Or Lakes.

Prepare or freeze fish, lobsters or other catch caught in other areas rather than holding them in the Bras d'Or Lakes. This reduces risk of introducing parasites, viruses or diseases into the Lakes.

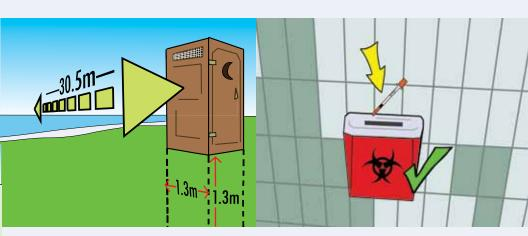


Permits from the Nova Scotia Department of Natural Resources are needed before installing any type of wharf. Fines can be given for installing wharves without a permit. Applications can be picked up from your local NS DNR office. For more information, refer to gov.ns.ca/snsmr/paal/dnr/paal066.asp

To reduce impacts to eel grass and the shoreline, share a **wharf** with your neighbor or use the community wharf. Consider putting in a removable wharf if it is necessary to have one. Use fishfriendly lumber and make sure that all materials are prepared in areas away from the water.



Eskasoni



Ensure **outhouses** are at least 30.5 m (100 ft) from the water, including freshwater sources. Pits should be 1.3 m (4 ft) deep and 1.3 m (4 ft) wide.

Practice **water conservation**. Collect rainwater to water plants. Wait for a full load to run dishwashers and washers. Take showers instead of baths. Fix leaks.

Only human waste and toilet paper should be **flushed**. Anything else can cause lift station breakdowns, sewer malfunctions and back-ups leading to overflows and release of untreated sewage.

The Bras d'Or Lakes are a **nondischarge zone** for boating sewage and dangerous chemicals. Pump out your sewage at a dumping station in Dundee, St. Peter's, Grand Narrows, Whycocomagh, Baddeck and Kempt Head. Use proper needle disposal. Needles and blood sugar lancets are an environmental and **health hazard**.

Only take **gravel** from approved gravel pits. Leave gravel on sandbars and beaches so they will be less vulnerable to sea level rise.



Show ways to protect aquatic habitat to the next generation.



UINR acknowledges support of its partners in this project:



Bras d'Or Lakes Collaborative Environmental Planning Initiative recognizes the importance of protecting aquatic habitats and is working toward the same goal with our municipalities.



UINR-Unama'ki Institute of Natural Resources is Cape Breton's Mi'kmaq

voice on natural resources and the environment.

UINR represents the five Mi'kmaq communities of Unama'ki in forestry, marine science research, species management, traditional Mi'kmaq knowledge, water quality monitoring, and environmental partnerships.

Funding provided by: The Government of Canada Habitat Stewardship Program for Species at Risk. Le Programme d'intendance de l'habitat pour les espèces en péril du gouvernement du Canada.

Es

Canada

Illustrations by Chris Andrews

Mailing Address PO Box 8096 Eskasoni NS BIW IC2

Street Address 4102 Shore Road Eskasoni NS BIW 1C2

Phone 902 379 2163 Toll Free 1 888 379 UINR (8467)

> Fax 902 379 2250

E-mail info@uinr.ca

> Web uinr.ca